

Rotary Valve for Wood Pellets and Chippings RWN









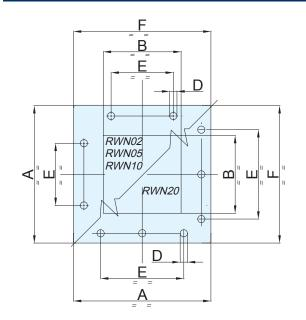
COMPLETE PROTECTION AGAINST BURN-BACK, ENHANCED CUTTING ACTION AND REDUCED COMPRESSIVE FORCES, MAKES RWN THE PERFECT SOLUTION FOR WOOD CHIPS AND WOOD PELLETS APPLICATIONS

RWN Drop-Through Rotary Valves are designed to work with common wood pellets and chippings.

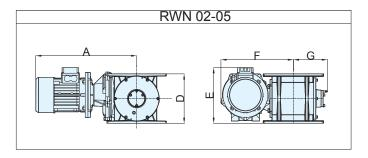
Features

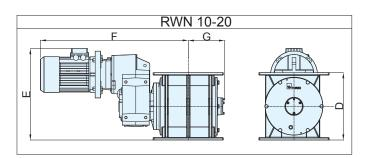
- Square inlet dimensions: 150x150 mm 200x200 mm 250x250 mm 300x300 mm ((6x6" 8x8" 10x10" 12x12")
- Capacity: 2-5-10-20 litres/rev. (0.07-0.17-0.35-0.7) cu ft/rev
- Working temperature: from -20°C up to 150°C (-4°F up to 300°F)
- · Casing and flange material: cast iron
- Rotor: 4 sharp-edged blades manufactured from hardened steel

Overall Dimensions



| STANDARD DIMENSIONS (mm) | | | | | | | | | |
|--------------------------|-----|-----|----|-----|-----|--|--|--|--|
| Туре | Α | В | D | Е | F | | | | |
| RWN02 | 265 | 150 | 14 | 120 | 225 | | | | |
| RWN05 | 320 | 200 | 14 | 150 | 280 | | | | |
| RWN10 | 375 | 250 | 14 | 180 | 335 | | | | |
| RWN20 | 440 | 300 | 18 | 260 | 400 | | | | |

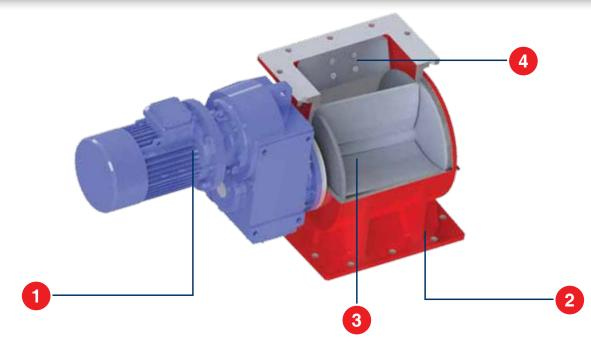




| Туре | A * | D | E* | F* | G | Rotor Speed (rpm) | Motor Power (kW) |
|--------|------------|-----|-----|-----|-----|-------------------|---------------------|
| RWN 02 | 500 | 220 | 248 | 325 | 131 | 20 | 0.75 |
| | | | | | | 30 | 1.1 |
| RWN 05 | 540 | 280 | 237 | 340 | 162 | 20 | 1.1 |
| | | | | | | 30 | 1.5 |
| RWN 10 | / | 360 | 490 | 792 | 188 | 20 | 1.5 |
| | | | | | | 30 | 2.2 |
| RWN 20 | / | 455 | 561 | 855 | 226 | 20 | 2.2 |
| | | | | | | 30 | 3.0 |

Benefits

- **Sturdy, compact structure;**
- Drive unit mounted directly on shaft without further bearing assembly or coupling;
- Easy access to internal mechanical parts;
- The shape of the rotor blades manufactured from hardened steel enables the RWN to cut pieces of wood present in the bio-fuel mixture;
- Certified in compliance with Austrian Directive TRVB H 118/03. Meant to work with wood fuel produced according to ONORM M7132, ONORM M7133 ONORM M7135 standards.



DRIVE UNIT



RWN 10 - RWN 20 Direct Drive (20-30 rpm)




RWN 02 - RWN 05 Direct Drive (20-30 rpm)



ROTOR



SCRAPER



Accessory

